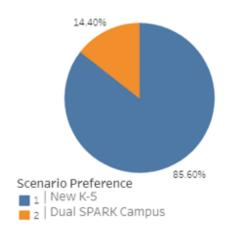
The MES Community Survey was conducted in order to provide the district leadership with quantitative feedback on the community's response to the two scenarios for the future use of Inman provided by APS in March 2022. These survey results as well as qualitative feedback from the community will be presented to APS and the MES community during the April 12 MES Go Team meeting. The survey data can be directly accessed here: https://tinyurl.com/MES-Inman-Survey.

Which scenario do you prefer for the use of the Inman building?

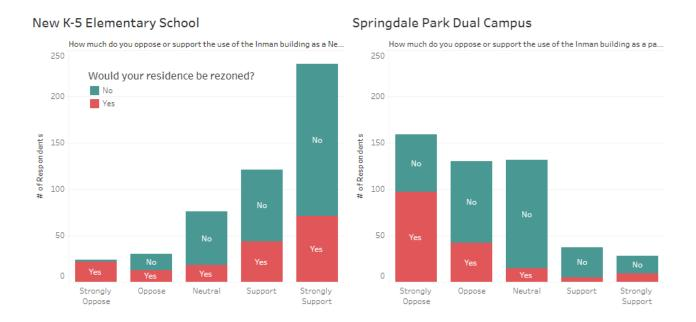
New K-5: 86% (416/486)Dual Spark: 14% (70/486)



Deletlereble	Rezoned		TOTAL	
Relationship	No	Yes	TOTAL	
Current MES parent/guardian	244	113	357 (73%)	
Future MES parent/guardian	37	37	74 (15%)	
Community member zoned for MES	21	14	35 (7%)	
Teacher/staff at MES	11	3	14 (3%)	
Both parent/guardian & teacher/staff	5	1	6 (1%)	
TOTAL	318	168	486	

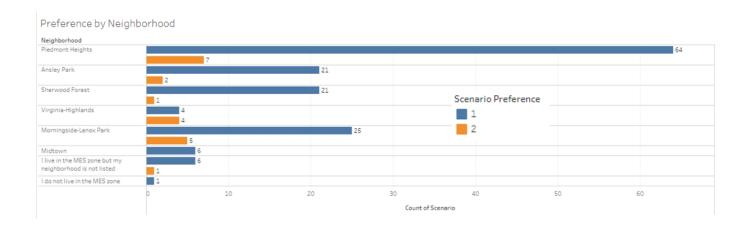
How much do you oppose or support the use of the Inman building as _____ for Fall of 2023?

- > 73% support/strongly support New K-5
- > Rezoned families had the most extreme ratings for Dual Spark: 83% oppose/strongly oppose, with only 14 of 168 rezoned families support/strongly support Dual Spark



Rezoned Families by Neighborhood

- > All rezoned neighborhoods prefer New K-5, with the exception of Virginia Highlands which was tied.
- ➤ Piedmont Heights, Ansley Park, and Sherwood Forest had the strongest preference... with over 90% of their neighborhood selecting New K-5.



Future MES Families

- > 92% of future families prefer New K-5, with 57 of 74 support/strongly support
- > 8% of future families prefer Dual Spark, with 8 of 74 support/strongly support

New K-5: Count

How much do you oppose or support the use of the Inman buil							
Rezoned	Strongly Oppose	Oppose	Neutral	Support	Strongly Support	Grand Total	
No		1	6	13	17	37	
Yes	5	3	2	8	19	37	
Grand Total	5	4	8	21	36	74	

Spark Dual Campus: Count

How much do you oppose or support the use of the Inman buil							
Rezoned	Strongly Oppose	Oppose	Neutral	Support	Strongly Support	Grand Total	
No	2	10	18	5	2	37	
Yes	23	10	3		1	37	
Grand Total	25	20	21	5	3	74	